

Welcome!

Virtual tutorial will start at 15:00 GMT

Please leave feedback afterwards at: www.archer.ac.uk/training/feedback/online-course-feedback.php







Introduction to Version Control (Part 2)

ARCHER Virtual Tutorial





Reusing this material



This work is licensed under a Creative Commons Attribution-NonCommercial-ShareAlike 4.0 International License.

http://creativecommons.org/licenses/by-nc-sa/4.0/deed.en_US

This means you are free to copy and redistribute the material and adapt and build on the material under the following terms: You must give appropriate credit, provide a link to the license and indicate if changes were made. If you adapt or build on the material you must distribute your work under the same license as the original.

Note that this presentation contains images owned by others. Please seek their permission before reusing these images.







Outline

Part 1: common features of version control systems

Part 2: different models of version control, workflows:

- Centralised (client-server) version control (CVS, SVN)
- Distributed (peer-2-peer) version control (Git, Mercurial)
- Workflows
- Hosting & additional features: issue tracking, pull requests
- Choosing a version control system





Examples of centralised (also known as client-server) version control systems:

- CVS
- Subversion (SVN)
- Perforce





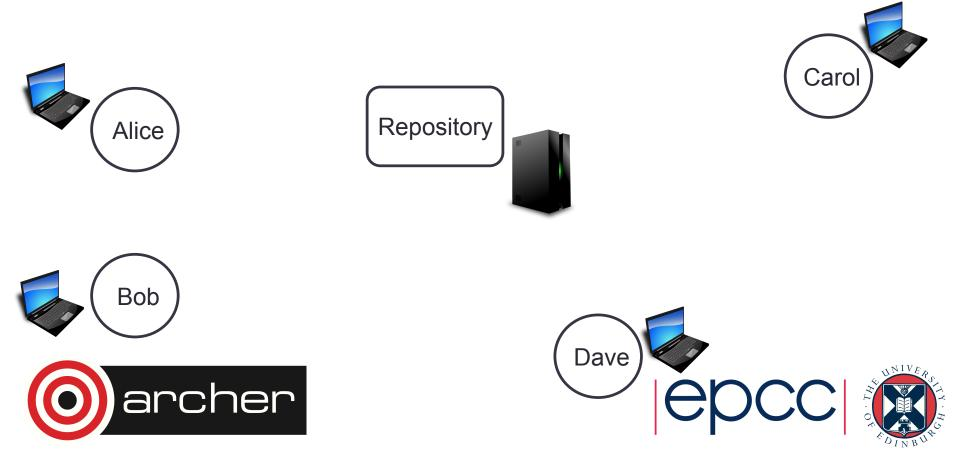
Repository located on a central server



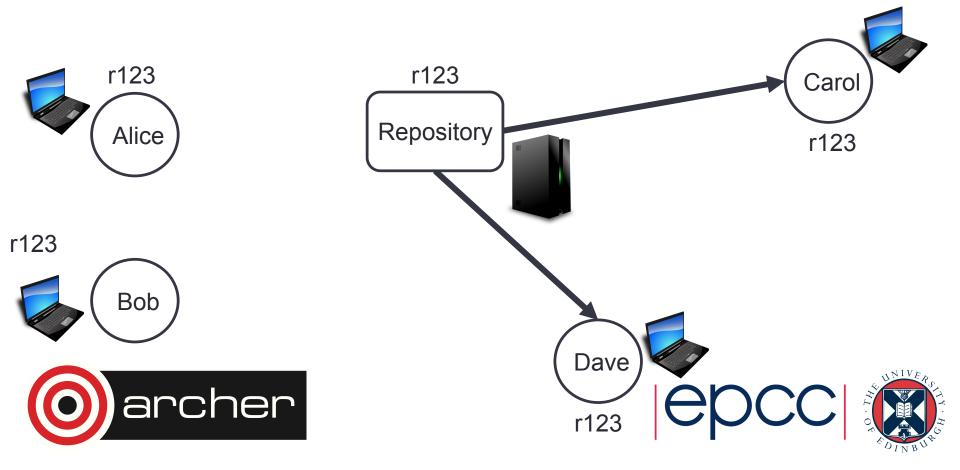




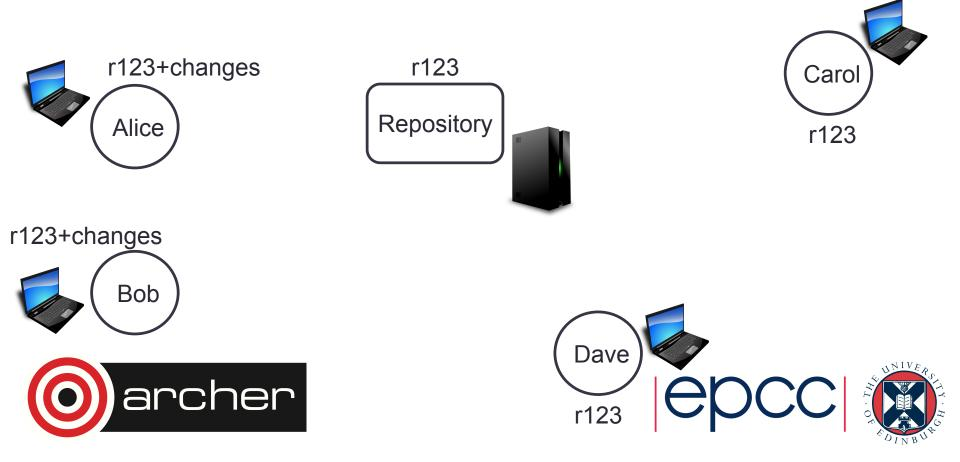
Each user has a working copy of the repository



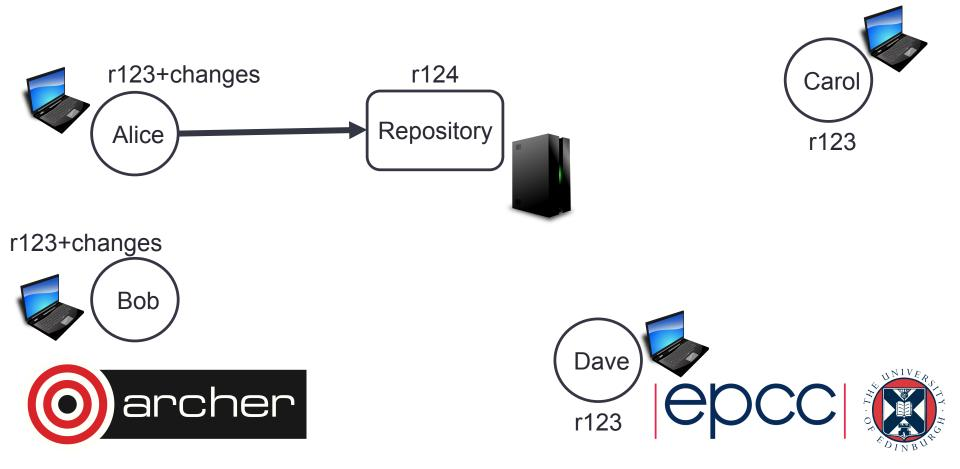
New users check out a fresh working copy



Users make changes to their working copy

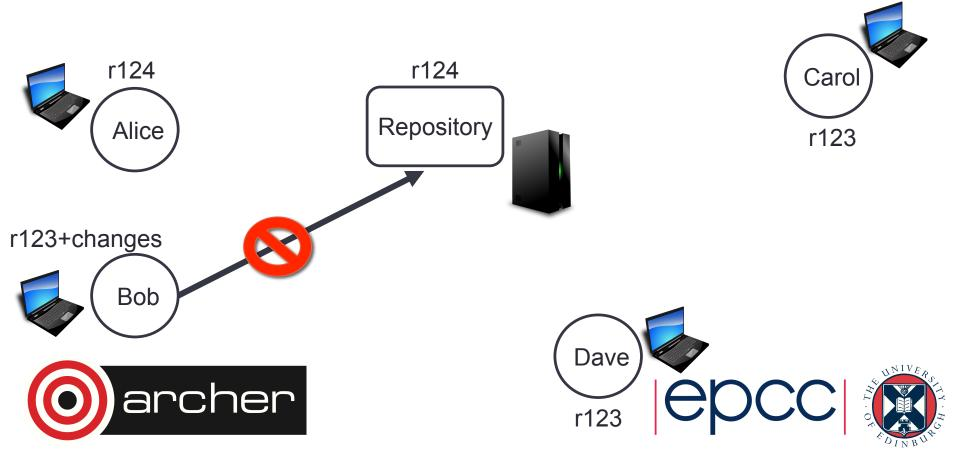


Users commit changes to the repository



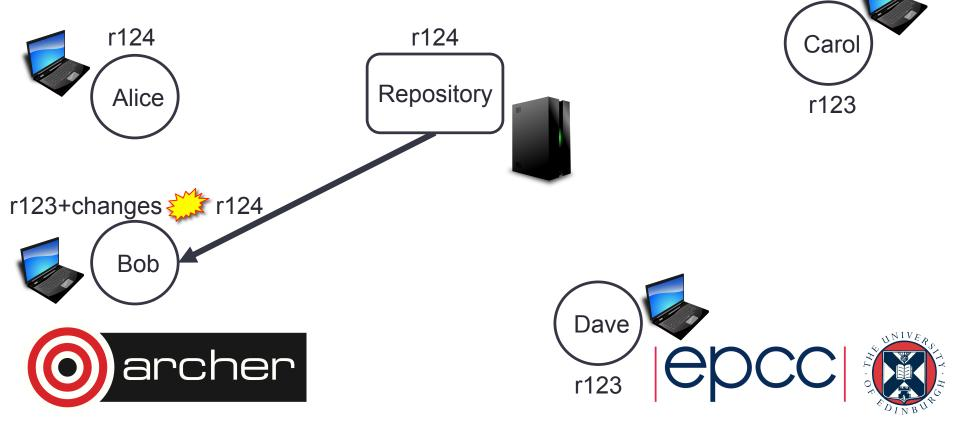
Users commit changes to the repository

First one to commit "wins"



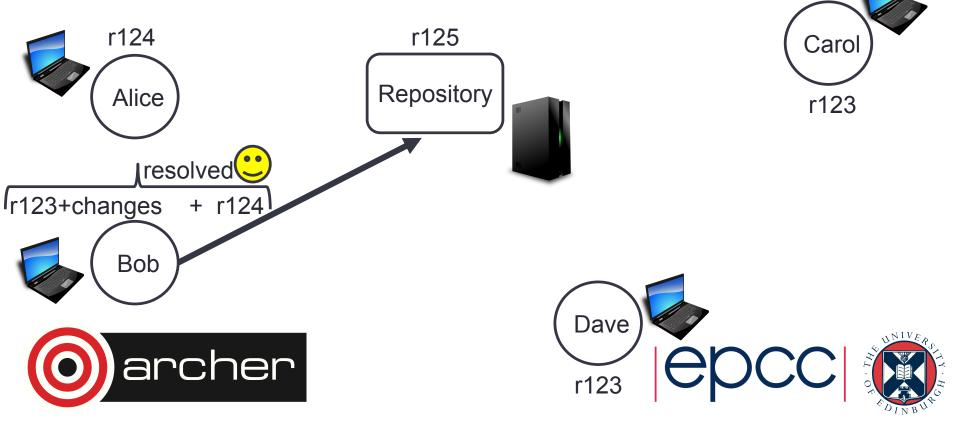
Users commit changes to the repository

- First one to commit "wins"
- > Others must update & resolve any conflicts before committing

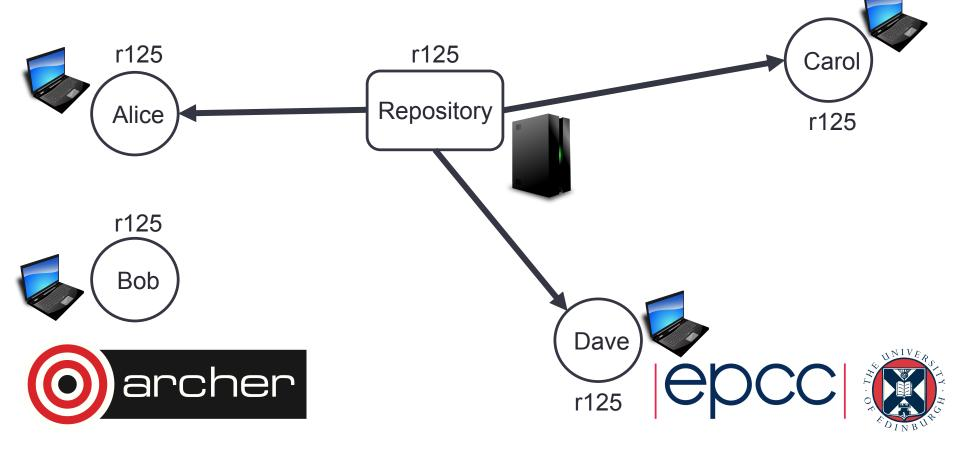


Users commit changes to the repository

- First one to commit "wins"
- > Others must update & resolve any conflicts before committing



Users periodically synchronise by updating their working copies with the canonical content in the central repository



Enforces

- centralised workflow
- linear "global progress" view (incrementing revision numbers)
- Need to be online to commit any changes
- No revision history stored locally, need to be online
 - To check the log
 - To check out any past committed versions of files
- All commits visible by all users of a repository
 - Can discourage committing, experimenting
 - Can discourage creating many branches





- Communications with server cost time
- Server is single point of failure, requires configuration & maintenance:
 - Downtime can affect many users
 - Backups
 - Security





- Examples of distributed (also known as peer-2-peer) version control systems:
 - Git
 - Mercurial





Each user has their own repository stored locally Central server is optional

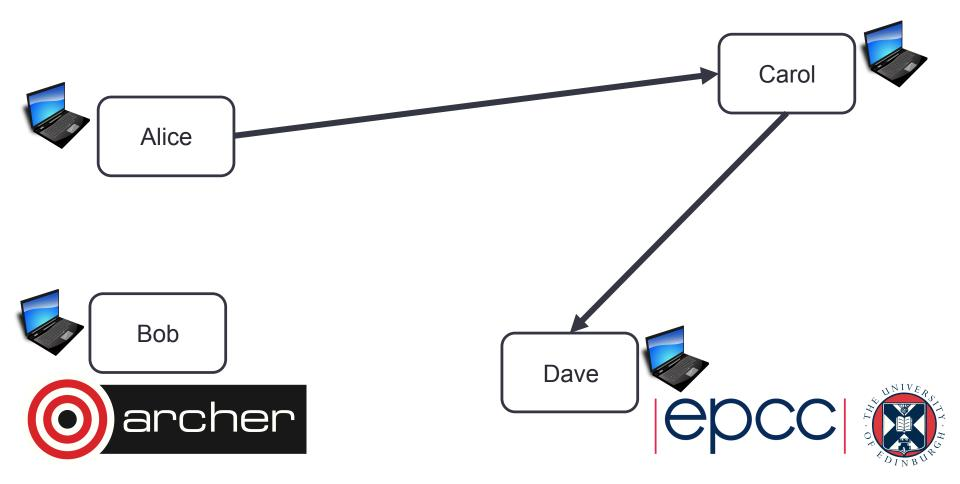








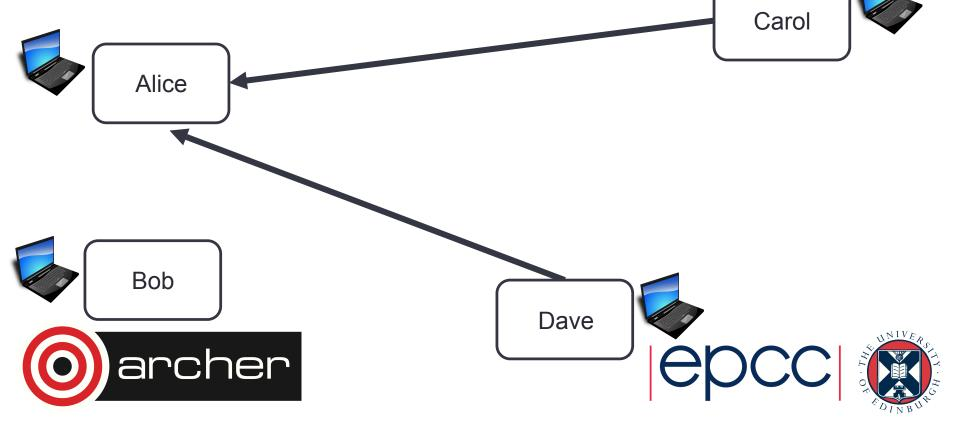
New users clone, i.e. copy, an existing repository



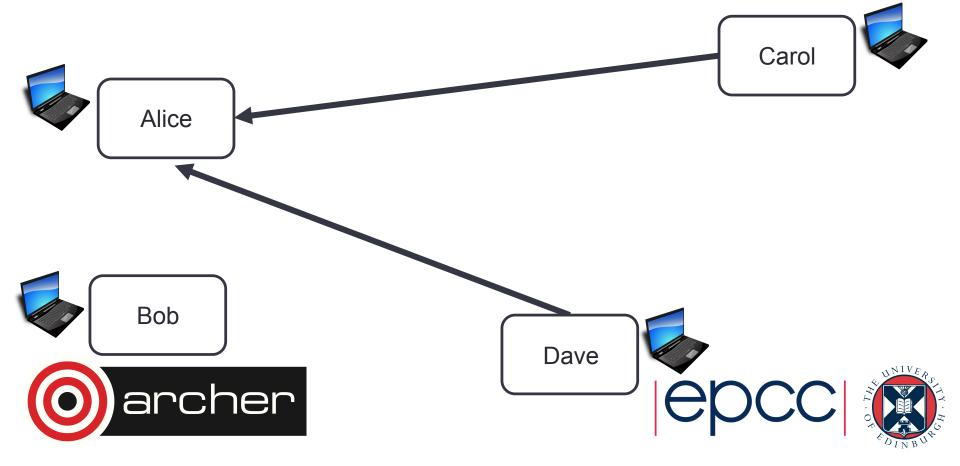
Users make changes in their working copy and commit this to their local repository → repositories diverge



To combine content from different repositories someone has to fetch other people's changes into their working copy and perform merges there



Branches from Carol and Dave are imported into Alice's repository and merged with one of her branches



How does the version control system know how to merge content from different repositories?

How does it determine how far back to go in the revision history of two branches being merged until it finds a common ancestor?

No single canonical repository so no global revision number (r###) that can be used to judge when commits diverge





Solution:

Compute an ID uniquely identifying each commit

Even better:

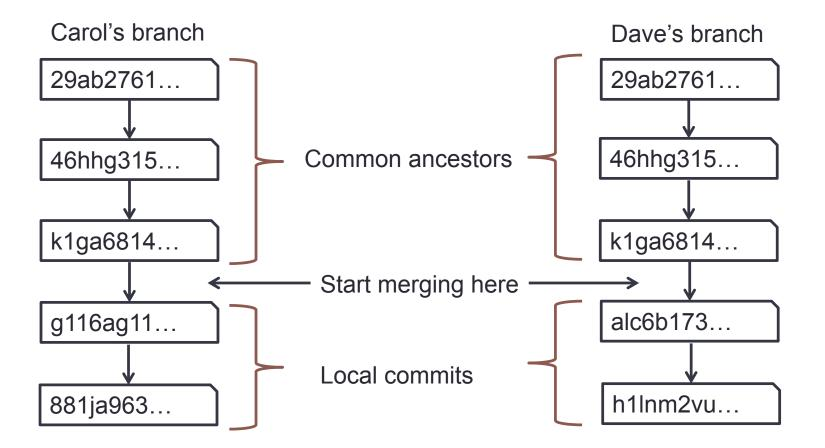
Compute an ID uniquely identifying each commit and its preceding revision history

Git and Mercurial accomplish this using a hash function (SHA-1) that generates a 40-digit hexadecimal number

If two commits from different repos have the same ID they have identical revision histories and hence are common ancestors







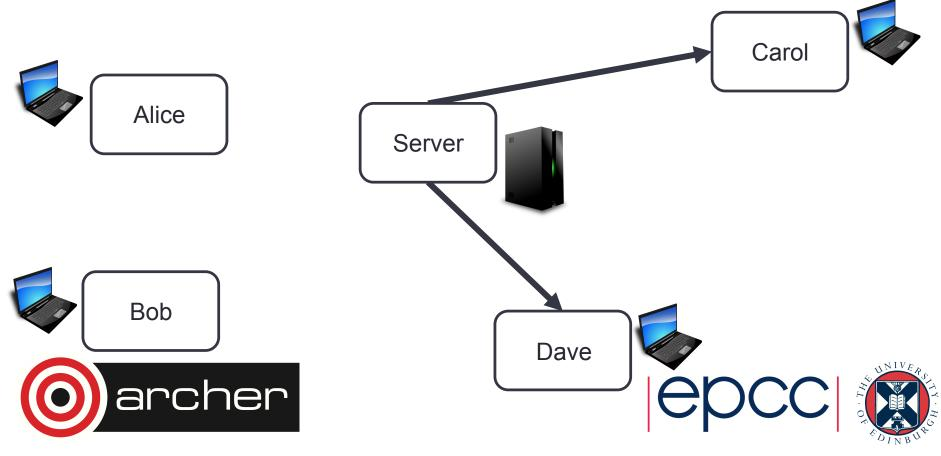






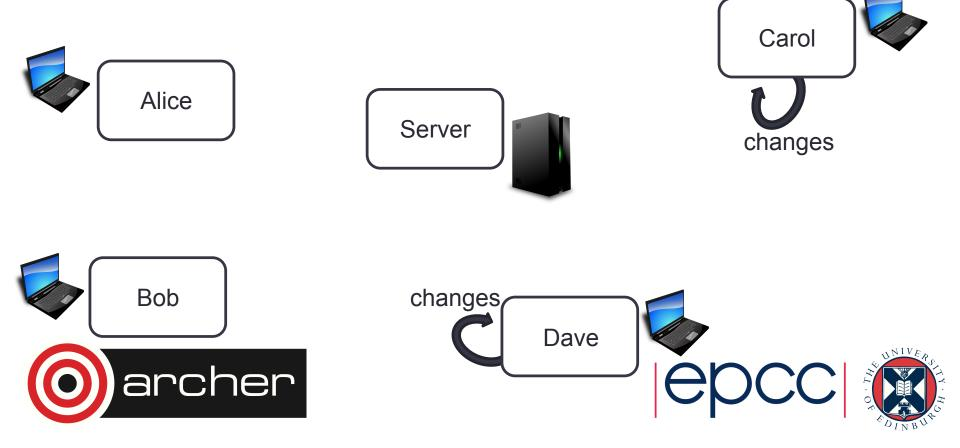
Can use a central server for convenience:

Clone



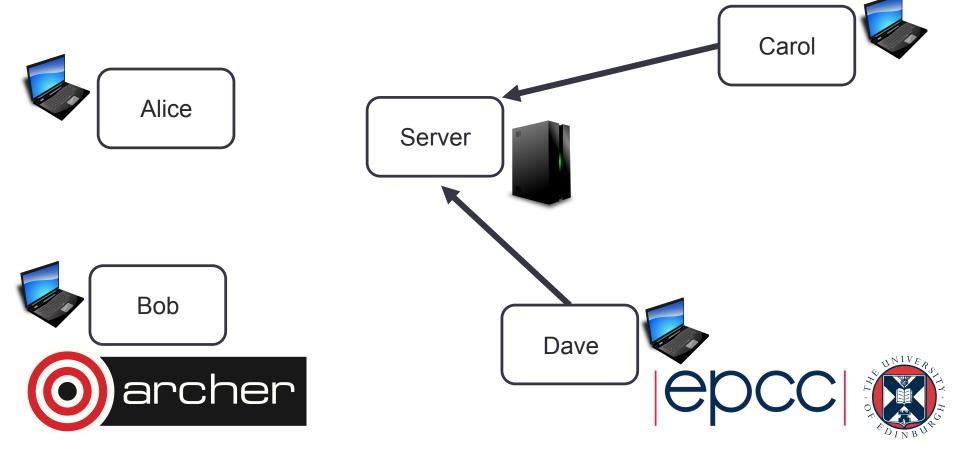
Can use a central server for convenience:

Commit local changes

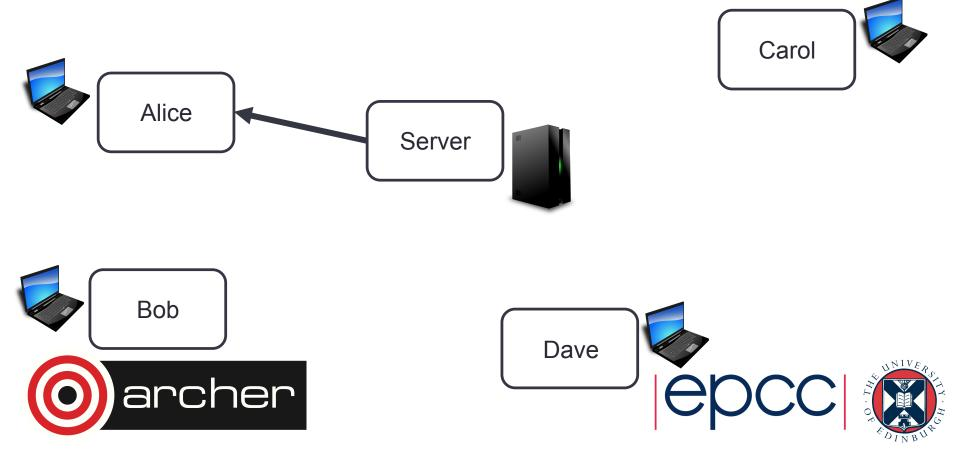


Can use a central server for convenience:

>Push changes into separate branches in server repository



Can use a central server for convenience: >Fetch Carol and Dave's branches and merge



- Don't need to be online to commit changes
- Changes can be committed privately
 - Encourages committing early on
 - Encourages branching to commit e.g. experimental code
- Full revision history (log & past versions) available locally
- Can adopt workflows other than centralised for combining content from contributors
- Many common operations are faster because no communication with server needed





- No need to set up and maintain a server
- No single point of failure
- As many backups as repository clones
- Hash IDs allow exact verification of integrity of data
- Branches play a very important role
 - Used to communicate between repositories
 - Mercurial and Git have very efficient implementations of branching – branching is cheap, and merging is clever





Hosting & additional features

Distributed version control systems became very popular over the past ~8 years (Git born 2005)

A number of websites (GitHub, Bitbucket, ...) have helped fuel this trend and exploit the potential of distributed version control.

GitHub etc. offer repository hosting and management and additional features that facilitate collaborative software development





Hosting & additional features

Aditional features:

- Wiki to track and discuss bugs, feature requests etc. tightly integrated with version control workflow
- "Pull request" mechanism allowing developers to clone (fork) a repository, make changes, then suggest to the original owner that these changes are integrated into the parent repository

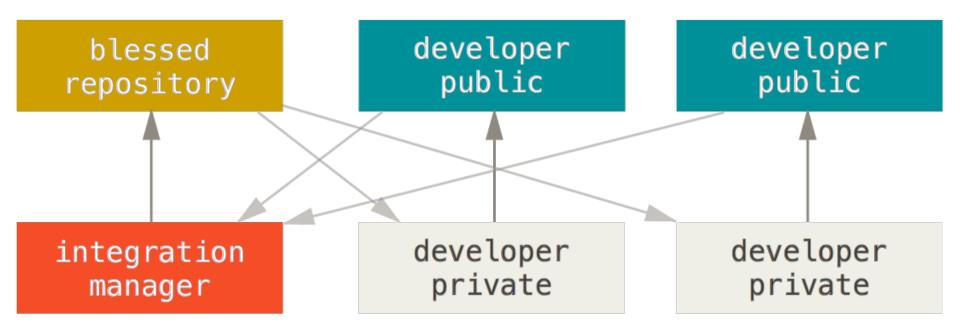
Site-installable web-based repository management frameworks (e.g GitLab) offer similar features.





Distributed workflows

Integration manager workflow:



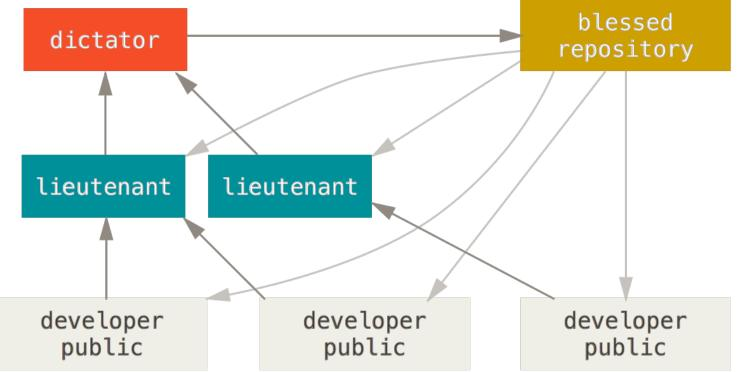
Reproduced under CC Attribution Non-Commercial Share Alike 3.0 license see http://git-scm.com/book/en/v2/Distributed-Git-Distributed-Workflows





Distributed workflows

"Dictator and lieutenants" workflow:



Reproduced under CC Attribution Non-Commercial Share Alike 3.0 license see http://git-scm.com/book/en/v2/Distributed-Git-Distributed-Workflows







Which version control system should I use?

- If you are joining an existing project: whatever is already being used! (unless there are big problems)
- Whatever your most important collaborators are used to
- Experiment!
- Git or Mercurial will allow you to immediately start committing privately and are fast and powerful
- Especially Git offers powerful options
 - But easier to get lost than Mercurial when starting out





References – further reading

- http://git-scm.com/book
- http://svnbook.red-bean.com/en/1.7/index.html
- http://www.github.com



